

CRUSADER GAME NOTES Valparaiso at #2/2 Michigan State

Sunday, November 22, 2009 - 11 a.m. CST

Men's Basketball Contact: Aaron Leavitt Aaron.Leavitt@valpo.edu 219.464.6953 (phone) * 219.464.5762 (fax) 1009 Union Street * Valparaiso, IN * 46383 www.valpoathletics.com

2009-2010 CRUSADER SCHEDULE

OPPONENT	TIME	RESULT						
Indianapolis !	4 p.m.	L 88-83						
at Ball State	6 p.m.	L 88-78						
at #6/4 North Carolina	3 p.m.	L 88-77						
IU-South Bend	7:05 p.m.	W 78-56						
at #2/2 Michigan State #	11 a.m.							
at Georgia Southern #	6:30 p.m.							
vs. Troy#	2 p.m.							
vs. Arkansas-Fort Smith #	noon							
at Butler *	1 p.m.							
at Purdue	6 p.m.							
Toledo	2 p.m.							
Concordia (Wis.)	7:05 p.m.							
at IPFW	6 p.m.							
at Akron	1 p.m.							
Milwaukee *	7:05 p.m.							
Green Bay *	7:05 p.m.							
at Detroit *	6 p.m.							
at Wright State *	3 p.m.							
Youngstown State *	7:05 p.m.							
Cleveland State *	1 p.m.							
at UIC *	7 p.m.							
at Loyola *	3 p.m.							
at Milwaukee *	7 p.m.							
at Green Bay *	1 p.m.							
	7:05 p.m.							
	1 p.m.							
	7:05 p.m.							
at Cleveland State *								
at Youngstown State *	6:05 p.m.							
Loyola *	7:05 p.m.							
	TBA							
	8 p.m.							
		on Center.						
! - indicates exhibition game # - at Legends Classic (Campus sites/Stateshoro, Ga)								
	Indianapolis ! at Ball State at #6/4 North Carolina IU-South Bend at #2/2 Michigan State # at Georgia Southern # vs. Troy # vs. Arkansas-Fort Smith # at Butler * at Butler * at Purdue Toledo Concordia (Wis.) at IPFW at Akron Milwaukee * Green Bay * at Detroit * at Wright State * Youngstown State * Cleveland State * at UIC * at Loyola * at Milwaukee * at Green Bay * Wright State * Detroit * UIC * at Cleveland State * at Cleveland State * at Youngstown State * at Youngstown State * at Cleveland State * at Cleveland State * at TBA (BracketBusters) Butler * at Horizon League Championshi All times Centra	Indianapolis !4 p.m.at Ball State6 p.m.at #6/4 North Carolina3 p.m.IU-South Bend7:05 p.m.at #2/2 Michigan State #11 a.m.at Georgia Southern #6:30 p.m.vs. Troy #2 p.m.vs. Arkansas-Fort Smith #noonat Butler *1 p.m.at Purdue6 p.m.Toledo2 p.m.Concordia (Wis.)7:05 p.m.at IPFW6 p.m.at Akron1 p.m.Milwaukee *7:05 p.m.at Detroit *6 p.m.at Wright State *3 p.m.at UIC *7 p.m.at UIC *7 p.m.at Green Bay *1 p.m.at UIC *7 p.m.at UIC *7 p.m.at Green Bay *1 p.m.at UIC *7 p.m.at UIC *7 p.m.at Green Bay *1 p.m.at UIC *7 p.m.at Green Bay *1 p.m.at Green Bay *1 p.m.at UIC *7 p.m.at Green Bay *1 p.m.at Hilwaukee *6 p.m.at Green Bay *1 p.m.at Green Bay *1 p.m.at Hilwaukee *6 p.m.at Green Bay *1 p.m.at Hilwauke *8 p.m. <td< td=""></td<>						

- at Legends Classic (Campus sites/Statesboro, Ga.)
 * - indicates Horizon League game

2009-2010 CRUSADER ROSTER

#	Name	Pos.	Ht.	Wt.	Yr.	Hometown/High School [Prev. School]
1	Michael Rogers	G	6'6"	215	Jr.	Kingston, Jamaica/Redemption [NY] Christian
3	Hrvoje Vucic	С	7'1"	220	Fr.	Split, Croatia/Faust Vrancic
4	Cory Johnson	F	6'7"	225	R-Jr.	Duluth, Minn./Duluth East (Iowa State)
5	Cameron Witt	F	6'9"	215	So.	Launceston, Tasmania, Australia/Launceston
10	Brandon McPherson	G	6'1"	210	R-Sr.	Indianapolis, Ind./Lawrence North
11	Nick Shelton	G	5'11''	150	So.	Frankenmuth, Mich./Frankenmuth
14	Howard Little	G	6'3"	205	Jr.	Chicago, Ill./Stoneridge [Calif.] School
15	Erik Buggs	G	5'10''	155	So.	Memphis, Tenn./Mitchell
20	Tommy Kurth	G	6'1''	175	Fr.	Osceola, Ind./Penn
23	Matt Kenney	G	6'3"	205	Fr.	Mooresville, Ind./Mooresville
32	Brandon Wood	G	6'2''	190	R-So.	Kokomo, Ind./Kokomo (Highland C.C./Southern Ill.)
33	Chris Halvorsen	F	6'8"	190	Fr.	St. Paul, Minn./Henry Sibley
42	Milos Milosevic	F	6'7"	235	So.	Bar, Montenegro/Oakmont [Calif.] H.S. (Yuba College)
45	Ryan Broekhoff	G	6'6''	185	Fr.	Frankston, Victoria, Australia/Australian Institute of Sport
	Head Co	ach: H	omer D	rew (William	Jewell '66) - 21 st season
	Associate I	Head C	loach: B	ryce I	Drew (\	Valparaiso '98) - 5 th season
	Assistant	Coache	s: Luke	Gore	(Bethe	l [Tenn.] '01) - 8 th season;
		Chris	Sparks	(Valpa	araiso '(00) - 3 rd season
	Student	Assista	nt: Jake	Dieb	ler (Val	paraiso '09) - 1 st season
	Graduate .	Assista	nt: Dan	Hart	field (G	Green Bay '09) - 1st season

The Matchup: Valparaiso returns to action on Sunday against another squad in the nation's top echelon, traveling to East Lansing, Mich. to face defending national runner-up #2/2 Michigan State. Sunday's game is the first of four the Crusaders will play as part of the Legends Classic.

Last Time Out: Fifth-year senior guard Brandon McPherson scored 14 straight points to start a 21-0 Valparaiso run in the second half, turning a nine-point deficit into a 12-point lead as the Crusaders went on to a 78-56 victory at the Athletics-Recreation Center Thursday evening over IU-South Bend. McPherson ended the night with a career-high 25 points, sparking the Crusaders as they outscored IUSB over the last 15 minutes by a 44-13 margin.


Series History: The Crusaders and Spartans have met up just four times in program history, three of which came in the 1920s when MSU was known as Michigan Agriculuture. Michigan State leads the series 3-1, including a 65-38 victory as a 1seed in the first round of the 2000 NCAA Tournament over the 16th-seeded Crusaders. Mateen Cleaves led all players with 15 points and eight assists for the Spartans, while Morris Peterson added 12 points. For Valpo, Lubos Barton led the way with 13 points and seven rebounds and Raitis Grafs ripped down a team-high eight rebounds.

Following the Crusaders: Sunday's game can be seen live on the Big Ten Network, one of two times Valpo will appear on the BTN this year and one of at least five national television appearances for the Crusaders. The game, as always, can also be heard live on the Valpo Sports Radio Network (WAKE, 1500 AM, Valparaiso; WEFM, 95.9 FM, Michigan City). Veteran broadcaster Todd Ickow returns for his 19th season on play-by-play for the Crusaders, while Valpo alumnus Andy Viano will handle the color commentary. WVUR, Valpo's student radio station, will also be broadcasting the game live. Links for live audio of the VSRN broadcast, as well as live statistics, can be found at www.valpoathletics.com.

SPORTS MEDIA RELATIONS

Requests to cover home games should be made through Aaron Leavitt, Associate Director of Sports Media Relations, by contacting 219-464-6953. Seating is available courtside at the ARC for working media. Media guides, game notes and statistics from both schools will be available to working media.

During the week, all player and coach interview requests should be directed to Aaron Leavitt. Media planning to attend practice should call ahead to Leavitt to confirm practice time. Game-day interviews prior to the match are not permitted. Coach Drew and requested players, as well as requested visiting personnel, will be available following the game.



CRUSADER GAME NOTES Valparaiso at #2/2 Michigan State Sunday, November 22, 2009 - 11 a.m. CST

Men's Basketball Contact: Aaron Leavitt Aaron.Leavitt@valpo.edu 219.464.6953 (phone) * 219.464.5762 (fax) 1009 Union Street * Valparaiso, IN * 46383 www.valpoathletics.com

Dropping 25: The Crusader offense has been running at a high level		
so far in 2009-2010, scoring 77-78 points in all three of their games	HORIZON LEAG	JUE
and receiving standout individual performances in all three games.	STATISTICS (as of No	
Brandon Wood scored 25 points against Ball State in the opener be-		IV. 20)
fore registering 30 points at UNC, and last time out, Brandon	SCORING	PPG
	1. Brandon Wood - Valpo	22.3
McPherson tallied 25 points versus IU-South Bend. Entering this	2. Norris Cole - CSU	20.0
season, the last time the Crusaders had a 25-point scorer in three	3. Chase Simon - Detroit	19.5
consecutive games was Jan. 20-27, 1997, when Bryce Drew scored 34	4. Todd Brown - WSU	19.0
at Oral Roberts and 38 against Western Illinois before Tony Vilcinskas	5. Brandon McPherson - Valpo	18.7
dropped 28 on Northland.	REPORTONIO	DDC
	REBOUNDING	RPG
Dual 20 Point Scorers: Wood's efforts in the season's first two games	1. Andy Polka - Loyola	12.0
were joined by 21 points from Cory Johnson against Ball State and 20	2. Eli Holman - Detroit	9.5
points from McPherson at UNC. Prior to this season, the last time	3. Gordon Hayward - Butler	9.0
two Crusaders had scored 20 or more in a regulation game was Dec.	4. Cory Johnson - Valpo	8.7
22, 2006 against Charlotte, when McPherson scored 24 to go along	5. K.C. Robbins - UIC	8.5
with 21 points from Samuel Haanpaa. The last time Valpo accom-	ASSISTS	APG
	1. Courtney Stanley - Loyola	6.5
plished the feat in back-to-back games was Feb. 7 & 9, 2002, as Lubos	2. Shelvin Mack - Butler	6.0
Barton scored 24 points and Stalin Ortiz 21 points against Chicago	3. Robo Kreps - UIC	5.0
State, followed two days later by 23 from Barton and 22 points from	4. N'Gai Evans - WSU	4.7
Milo Stovall against Southern Utah.	5. Ronald Nored - Butler	4.5
	5. Rohard Profess Dation	1.5
Newcomers All Over the Place: John son and Wood are just two of	FIELD GOAL PCT.	FG%
seven newcomers who have already seen action for the Crusaders this	1. Vance Cooksey - YSU	.667
season. The new additions to this year's squad have accounted for	Avery Jukes - Butler	.667
over half of the minutes played in each of Valpo's first three game,	3. Ben Averkamp - Loyola	.643
while registering 59.6% of the points scored and 53.3% of the re-	4. Todd Brown - WSU	.629
bounds grabbed so far this year.	5. Geoff McCammon - Loyola	.615
bounds grabbed so fai tins year.		
Lealing of the Caledalar This must formed an will be actioned	THREE-POINT PCT.	3PT%
Looking at the Schedule: This year's Crusaders will be extremely	1. Thomas Kennedy - Detroit	.667
battle-tested prior to hitting the heart of Horizon League play. Valpo	Geoff McCammon - Loyola	.667
played last Sunday at #6/4 North Carolina, the first of four top-10	3. Seth Evans - UWGB	.647
squads that the Crusaders take on in early-season action. This week-	4. Brandon McPherson - Valpo	.625
end, it's $\#2/2$ Michigan State that the Crusaders travel to take on.	5. Three tied at	.500
The one weekend of Horizon League play in early December sees		
Valpo play at #11/10 Butler, while four days later, there's another	FREE THROW PCT.	FT%
road game at #7/7 Purdue. In all, of the Crusaders' first 13 games,	1. Many tied at	1.000
eight are true road games with a pair of neutral-site contests as well.		

HORIZON LEAGUE STANDINGS (as of Nov. 20)

TEAM	HL	OVR							
Butler	0-0	2-0							
Green Bay	0-0	4-1							
Cleveland State	0-0	2-1							
Wright State	0-0	2-1							
Detroit	0-0	1-1							
Loyola	0-0	1-1							
UIC	0-0	1-1							
Milwaukee	0-0	1-2							
Valparaiso	0-0	1-2							
Youngstown State	0-0	1-2							

SCHEDULE

Sunday, November 22 Valparaiso at Michigan State, 11 a.m. Detroit vs. Alcorn State, 1:30 p.m.

Monday, November 23 Milwaukee vs. Texas State, 5:30 p.m. Illinois State at UIC, 7 p.m. Western Michigan at Loyola, 7 p.m.

Tuesday, November 24 Cleveland State vs. Kentucky, 3:30 p.m. Milwaukee vs. Colgate, 5:30 p.m. Central Michigan at Wright State, 6 p.m. Geneva at Youngstown State, 6 p.m.

Wednesday, November 25 Cleveland State vs. Stanford/Virginia, TBA

> Thursday, November 26 Butler vs. Minnesota, 7:30 p.m.

Friday, November 27 Valparaiso at Georgia Southern, 6:30 p.m. Green Bay at North Dakota State, 7:30 p.m. Butler vs. UCLA/Portland, TBA


Tri-Captains: Head coach Homer Drew has appointed a trio of Crusaders to serve as captains for the 2009-2010 season. Fifth-year senior Brandon McPherson, redshirt-junior Cory Johnson and junior Howard Little will represent the Crusaders in that capacity this year. For McPherson, it is the fourth straight season he has been tabbed a captain.

Tabbed Eighth: The Crusader men's basketball team has been picked to finish eighth in the Horizon League for the 2009-2010 season, according to polling of the league's head coaches, sports information directors and media members. Butler has been tabbed the preseason favorite with 43 of the possible 46 first-place votes. Wright State was picked second with defending tournament champion Cleveland State projected third. Milwaukee, Green Bay, Detroit and Youngstown State were picked fourth through seventh, respectively, while UIC and Loyola rounded out the polling.

HEAD COACH HOMER DREW

Dr. Homer Drew has built a championship legacy at Valpo and developed a program considered by many to be among the best at the NCAA Division I mid-major level. One of the longest-tenured head coaches in the country, the 2009-2010 season marks the seventh season in Drew's second stint at the helm of the Crusader program, and 21st season at Valpo overall.

Drew ranks seventh among active Division I head coaches in career victories with 602 wins; a number which places him 32nd all-time among coaches with at least 10 years of Division I coaching experience. Drew surpassed the 600-win milestone for his career during the 2008-09 campaign with a 71-47 victory over Loyola on Feb. 13, 2009. He also coached his 1,000th game overall as a head coach in Valpo's Horizon League Championship matchup with Wright State last year.



CRUSADER GAME NOTES Valparaiso at #2/2 Michigan State Sunday, November 22, 2009 - 11 a.m. CST

Men's Basketball Contact: Aaron Leavitt Aaron.Leavitt@valpo.edu 219.464.6953 (phone) * 219.464.5762 (jax) 1009 Union Street * Valparaiso, IN * 46383 nnnv.valpoathletics.com

CRUSADER ALL-TIME LEADERS POINTS

FUINIS										
	NAME	YEARS	POINTS							
1.	Bryce Drew	1994-98	2,142							
2.	Tracy Gipson	1989-93	1,785							
3.	Dan Oppland	2002-06	1,780							
4.	Lubos Barton	1998-02	1,675							
5.	Raitis Grafs	1999-03	1,621							
6.	Bruce Lindner	1967-70	1,539							
7.	Dick Jones	1965-68	1,520							
8.	Harry Bell	1984-88	1,508							
9.	David Redmon	1992-95	1,470							
10.	Jim Ford	1985-89	1,436							
11.	John Wolfenberg	1970-73	1,430							
12.	Jeff Simmons	1978-82	1,395							
13.	Mike Jones	1986-90	1,378							
	Milo Stovall	1998-02	1,345							
15.	Chuck Kriston	1960-63	1,287							
16.	Darryl Ashby	1974-78	1,247							
17.	Lance Barker	1991-95	1,196							
18.	Scott Anselm	1985-89	1,195							
19.	Vern Curtis	1964-67	1,190							
20.	Urule Igbavboa	2005-pres.	1,182							

REBOUNDS

NAME	YEARS	BOARDS
Chris Ensminger	1992-96	910
Raitis Grafs	1999-03	841
Dan Oppland	2002-06	782
Lubos Barton	1998-02	753
Urule Igbavboa	2005-09	706
Joaquim Gomes	2000-04	704
John Wolfenberg	1970-73	702
Jeff Simmons	1978-82	681
Darryl Ashby	1974-78	662
Harry Bell	1984-88	647
Jim Ford	1985-89	641
Ken Rakow	1964-67	622
Wally Schultz	1970-73	584
Bill Jenkins	1994-98	574
Zoran Viskovic	1996-99	551
Joel Oberman	1971-75	546
Jon Robisch	1961-64	546
Jim Stueve	1982-86	545
Donald Bielke	1951-53	521
Max Kipfer	1975-79	521
STE	ALS	
NAME	YEARS	STEALS
Lubos Barton	1998-02	190
Bryce Drew	1994-98	186
Ali Berdiel	2001-06	176
Scott Anselm	1985-89	174
Milo Stovall	1998-02	165
John McIlvain	1980-84	157
Jamie Sykes	1993-98	150
Raitis Grafs	1999-03	142
Tracy Gipson	1989-93	138
Jake Diebler	2005-pres.	130
	Chris Ensminger Raitis Grafs Dan Oppland Lubos Barton Urule Igbavboa Joaquim Gomes John Wolfenberg Jeff Simmons Darryl Ashby Harry Bell Jim Ford Ken Rakow Wally Schultz Bill Jenkins Zoran Viskovic Joel Oberman Jon Robisch Jim Stueve Donald Bielke Max Kipfer SETEE NAME Lubos Barton Bryce Drew Ali Berdiel Scott Anselm Milo Stovall John McIlvain Jamie Sykes Raitis Grafs Tracy Gipson	Chris Ensminger 1992-96 Raitis Grafs 1999-03 Dan Oppland 2002-06 Lubos Barton 1998-02 Urule Igbavboa 2005-09 Joaquim Gomes 2000-04 John Wolfenberg 1970-73 Jeff Simmons 1978-82 Darryl Ashby 1974-78 Harry Bell 1984-88 Jim Ford 1985-89 Ken Rakow 1964-67 Wally Schultz 1970-73 Bill Jenkins 1994-98 Zoran Viskovic 1996-99 Joel Oberman 1971-75 Jon Robisch 1961-64 Jim Stueve 1982-86 Donald Bielke 1951-53 Max Kipfer 1975-79 STEEALS 1975-79 Max Kipfer 1998-02 Bryce Drew 1994-98 Ali Berdiel 2001-06 Scott Anselm 1985-89 Milo Stovall 1998-02 John McIlvain 1980-84 Jamie Sykes 1993-98 Raitis Grafs 1993-98 <

McPherson Gets Hot at Right Time: Fifth year senior Brandon McPherson single-handedly pulled the Crusaders back into the lead on Thursday with 14 straight points of his own, turning a nine-point deficit into a five-point lead and sparking a 21-0 spurt. McPherson scored 19 of his game-high and career-best 25 points in the second half, going 7-of-9 from the field and 5-of-6 from the 3-point line for the game. Through three games, McPherson has clearly shown he's back at full strength, averaging 18.7 ppg. He is also closing in on 1,000 career points, as he enters Sunday's game with 861 points over his five years at Valpo.

Wood Stands Out in First Weekend: Brandon Wood made his first regular season games as a Crusader standout efforts. The redshirt sophomore dropped 25 points on Ball State in Valpo's season opener, the most points by a Crusader in their debut since Lubos Barton scored 27 against South Carolina on Nov. 7, 1998. Wood then one-upped himself, going for 30 points, including six 3-pointers, against North Carolina in the Smith Center on Sunday. While he "only" scored 12 against IUSB, Wood still leads the league with an average of 22.3 ppg.

More on Wood: The 55 points Wood combined for in his first two outings is the most by any Valpo player since Bryce Drew scored 59 in a two-game stretch Feb. 25 and Mar. 2, 1998. Wood also became just the ninth Crusader in the last 15 years, dating back to the start of the 1994-95 season, to score 30 or more in a single game, joining Shawn Huff, Samuel Haanpaa, Dan Oppland (2x), Lubos Barton, Raitis Grafs, Bryce Drew (5x), Anthony Allison and Chris Ensminger.

Johnson Doubles Up: Redshirt junior Cory Johnson tallied the first double-double of his career against IUSB on Thursday, going for 16 points and 12 rebounds in the victory. Johnson, who also scored 21 in Valpo's opener against Ball State, is averaging 14.7 points and 8.7 rebounds per game over Valpo's first three contests, the latter mark ranking among the Horizon League leaders.

Quickly: Junior guard Howard Little reached double figures as well against IUSB, scoring 11 points for his second double-digit output of the season ... Little has now started 31 straight games for the Crusaders ... freshman guard Ryan Broekhoff earned his first career start Thursday against IUSB ... junior guard Michael Rogers came off the bench for just the sixth time since the beginning of the 2008-09 season, recording four points and six rebounds ... sophomore guard Erik Buggs did not play in the first half Thursday before starting and playing 15 minutes in the second half, tallying five points, three assists and two steals.


CRUSADER ALL-TIME LEADERS ASSISTS

	NAME	YEARS	ASTS
1.	Bryce Drew	1994-98	626
2.	John McIlvain	1980-84	582
3.	Ali Berdiel	2001-06	507
4.	Jarryd Loyd	2004-08	405
5.	Todd Smith	1985-89	368
6.	Scott Anselm	1985-89	360
	Lubos Barton	1998-02	360
8.	Jamie Sykes	1993-98	359
9.	Rob Cavanaugh	1990-94	329
10.	Tracy Gipson	1989-93	316
11.	Milo Stovall	1998-02	295
12.	Jared Nuness	1997-02	290
13.	Tim Hostetler	1974-78	284
14.	Greg Tonagel	1998-04	280
15.	Ron Howard	2003-06	247
16.	Jake Diebler	2005-09	225
17.	Brandon McPherson	2005-pres.	223
18.	Mike Jones	1986-90	217
19.	Darryl Ashby	1974-78	201
20.	Randy Okrzesik	1980-82	200

FIELD GOAL PCT.

		I LANS	1.Q \0
1.	Zoran Viskovic	1996-99	59.5%
2.	Ivan Vujic	1998-00	56.3%
3.	Raitis Grafs	1999-03	55.7%
4.	Urule Igbavboa	2005-pres.	53.6%
5.	Chris Ensminger	1992-96	52.3%
6.	Morris Smith*	1979-81	52.2%
7.	Dan Oppland	2002-06	51.7%
8.	Jeff Simmons	1978-82	51.5%
9.	Bill Jenkins	1994-98	50.4%
10.	Anthony Allison	1994-96	50.1%
	Minimum 500	field goal attempt	s
*	- Failed to meet min.	attempts require	ment, bu
	retains position w	hen given minin	num
	HREE-P		~

	NKEE-PU	JIN I F	U .
	NAME	YEARS	3PT%
1.	Samuel Haanpää	2006-08	44.5%
2.	Bryce Drew	1994-98	43.5%
	Shawn Huff	2004-08	43.5%
4.	Lance Barker	1991-95	42.8%
5.	Seth Colclasure	2002-06	42.6%
6.	Rob Cavanaugh	1990-94	42.3%
7.	Brandon McPherson	2005-pres.	42.1%
8.	Casey Schmidt	1992-94	41.0%
9.	Mike Jones	1986-90	40.9%
10.	Scott Anselm	1985-89	39.1%
	Minimum 150	career attempts	



TEAM COMPARISON

CRUSADER GAME NOTES Valparaiso at #2/2 Michigan State

Sunday, November 22, 2009 - 11 a.m. CST

Men's Basketball Contact: Aaron Leavitt Aaron.Leavitt@valpo.edu 219.464.6953 (phone) * 219.464.5762 (fax) 1009 Union Street * Valparaiso, IN * 46383

www.valpoathletics.com

GAME-BY-GAME

	VALPO	MSU	Ш	OPPONEN
Record	1-2	2-0	Ш	at Ball State at #6/4 UNC
Points Scored	77.7	86.0	ш	IU-South Be
Points Allowed	77.3	64.5	Ш	
First Half Pts.	33.0	37.0	ш	
Second Half Pts.	. 34.7	49.0	ш	
FG%	45.3%	45.3%	ш	
Opp. FG%	50.0%	36.2%	ш	
3-pt. %	38.2%	29.7%	ш	
Opp. 3-pt. %	38.5%	21.1%	Ш	
Free Throw %	68.3%	66.2%	ш	
Total Rebounds	30.0	49.0	ш	
Offensive Rebs.	10.3	17.5	ш	
Reb. Margin	-6.0	+13.0	ш	
Assists	15.0	18.0	Ш	
Turnovers	12.3	16.5	Ш	
TO Forced	15.3	14.0	ш	
Steals	10.0	6.5	ш	
Blocks	2.7	4.0	ш	
Fouls	22.3	21.5		
Home Attendance	e 2,468	14,759		

2009-10 TEAM MILESTONES

Most points	78, twice
Fewest points	77, at UNC
Most points allowed	88, twice
Fewest points allowed	56, IUSB
Highest FG percentage	.510, IUSB
Lowest FG percentage	.429, at Ball St.
Highest opponent FG percentage	.578, at Ball St.
Lowest opponent FG percentage	.375, IUSB
Most three-pointers made	12, at UNC
Most three-pointers attempted	27, at UNC
Most three-point makes allowed	6, at UNC
Fewest three-point makes allowed	4, at Ball St.
Most free throws made	19, IUSB
Most free throws attempted	29, IUSB
Most free throw makes allowed	32, at Ball St.
Fewest free throw makes allowed	9, IUSB
Most rebounds	38, IUSB
Most offensive rebounds	13, at Ball St.
Fewest rebounds	23, at UNC
Most rebounds allowed	42, at UNC
Fewest rebounds allowed	27, IUSB
Most assists	18, at Ball St.
Fewest assists	13, IUSB
Most turnovers	19, IUSB
Fewest turnovers	9, twice
Most turnovers forced	17, IUSB
Fewest opponent turnovers	14, at UNC
Most fouls	30, at Ball St.
Fewest fouls	14, IUSB

NT DATE SCORE W/L FG-FGA PCT 3FG-FGA PCT FT-FTA PCT REB ASST TO


ate	11/13	88-78	L	27-63	.429	7-22	.318	17-24	.708	29	18	9	
UNC	11/15	88-77	L	29-67	.433	12-27	.444	7-10	.700	23	14	9	
h Bend	11/19	78-56	W	26-51	.510	7-19	.368	19-29	.655	38	13	19	

2009-10 INDIVIDUAL MILESTONES

Most points, game	30, Wood at UNC
Most points, half	20, Wood at UNC (2nd)
Highest FG percentage	.778, McPherson IUSB
Highest 3-pt. percentage	.833, McPherson IUSB
Highest free throw percentage	1.000, Wood at Ball St.
Most rebounds	12, Johnson IUSB
Most assists	6, McPherson at Ball St.
Most turnovers	5, Buggs IUSB
Most steals	3, Johnson at Ball St.
Most blocks	2, Johnson IUSB
Most minutes played	35, Johnson at Ball St.

VALPO'S RECORD WHEN...

Shooting better than opp.	1-0	
Shooting worse than opp.	0-2	
Leading at halftime		
Trailing at halftime	1-2	
Outrebounding opp.	1-0	
Outrebounded by opp.	0-2	
Scoring 75+ points	1-2	
Scoring 70-74 points		
Scoring 60-69 points		
Scoring less than 60		
Committing more TOs	1-0	
Committing fewer TOs	0-2	
Game decided by 5 or less pts.		
Game decided by 6-10 pts.	0-1	
Game decided by 11-15 pts.	0-1	
Game decided by 15+ pts.	1-0	
Making more threes than opp.	1-2	



CRUSADER GAME NOTES Valparaiso at #2/2 Michigan State

Season Highs

CAMERON WITT

Sunday, November 22, 2009 - 11 a.m. CST

Men's Basketball Contact: Aaron Leavitt Aaron.Leavitt@valpo.edu 219.464.6953 (phone) * 219.464.5762 (fax) 1009 Union Street * Valparaiso, IN * 46383 www.valpoathletics.com

None

None

None

None

None

None

Points

Rebounds

FG Made

3Pt Made

FT Made

Assists

MICHAEL ROGERS 3 HRVOJE VUCIC Jr. G 6-6 215 lbs. Season Highs Career Highs Points 6, at Ball St. (11/13/09) Points 23. Marian (11/15/08) Points Rebounds 6, IUSB (11/19/09) Rebounds 15, Wright St. (1/10/09) Rebounds Assists 2, at North Carolina (11/15/09) Assists 6, Green Bay (1/24/09) Assists FG Made 2, at Ball St. (11/13/09) FG Made 11, Marian (11/15/08) FG Made 3Pt Made 1, IUSB (11/19/09) 3Pt Made 5, Wright St. (3/1/08) 3Pt Made FT Made 2, at Ball St. (11/13/09) FT Made 4, three times (M.R. 2/26/09) FT Made

CORY JOHNSON

	Season Highs	
Points	21, at Ball St. (11/13/09)	F
Rebounds	12, IUSB (11/19/09)	F
Assists	4, at North Carolina (11/15/09)	A
FG Made	9, at Ball St. (11/13/09)	F
3Pt Made	None	3
FT Made	4, IUSB (11/19/09)	F

R-Jr. F 6-7 225 lbs. Career Highs (at Valpo) 21, at Ball St. (11/13/09) Points 12, IUSB (11/19/09) Rebounds 4, at North Carolina (11/15/09) Assists FG Made 9, at Ball St. (11/13/09) 3Pt Made 4, IUSB (11/19/09) FT Made

Season Highs Career Highs 16, Marian (11/15/08) Points None Points Rebounds 1. twice (M.R. 11/15/09) Rebounds 7. twice (M.R. 2/18/09) 4, at North Carolina (11/15/09) Assists 4. twice (M.R. 11/15/09) Assists FG Made 8, Marian (11/15/08) FG Made None 3Pt Made None 3Pt Made 1. three times (M.R. 2/7/09) 3, twice (M.R. 2/21/09) FT Made None FT Made

SON R-Sr	. G 6-1 210 lbs.	11 NICK SHE	LTON
C	areer Highs	Season Hi	ighs
Points	25, IUSB (11/19/09)	Points	None
Rebounds	6, twice (M.R. 2/1/07)	Rebounds	None
Assists	9. Marquette (11/27/06)	Assists	None

None

8, at Evansville (12/5/06)

8, twice (M.R. 12/23/06)

28, Green Bay (1/24/09)

4. four times (M.R. 2/15/09)

Fr. G 6-1 175 lbs.

14. vs. Iona (11/22/08)

9, Green Bay (1/24/09)

6, Green Bay (1/24/09)

3, twice (M.R. 11/19/09)

1, twice (M.R. 11/19/09)

5, at Ball St. (11/13/09)

1. twice (M.R. 11/19/09)

6, Akron (2/21/09)

5, three times (M.R. 11/19/09)

Jr. G 6-3 205 lbs.

Career Highs

Career Highs

Points	None	Points	2, Detroit (1/8/09)
Rebounds	None	Rebounds	1, five times (M.R. 1/15/09)
Assists	None	Assists	None
FG Made	None	FG Made	None
3Pt Made	None	3Pt Made	None
FT Made	None	FT Made	2, Detroit (1/8/09)

15 ERIK BUGGS

Season Highs 5, IUSB (1 Points 2, IUSB (Rebounds 3. IUSB Assists FG Made 1. IUSB (3Pt Made FT Made

lighs		Ca
5, IUSB (11/19/09)	Points	
2, IUSB (11/19/09)	Rebounds	
3, IUSB (11/19/09)	Assists	
1, IUSB (11/19/09)	FG Made	(
None	3Pt Made	
3, IUSB (11/19/09)	FT Made	

Career Highs
16, vs. San Diego (11/21/08)
7, Milwaukee (1/22/09)
8, at UCF (12/22/08)
6, three times (M.R. 1/22/09)
3, vs. San Diego (11/21/08)
4. UCF (11/18/08)

So. G 5-10 155 lbs.

Fr. C 7-1 220 lbs.

So. F 6-9 215 lbs.

So. G 5-11 150 lbs.

Career Highs

None

None

None

None

None

None

Career Highs

23 MATT KENNEY

Season Highs

	8	
Points	8, at North Carolina (11/15/09)	Points
Rebounds	3, at North Carolina (11/15/09)	Rebounds
Assists	3, at North Carolina (11/15/09)	Assists
FG Made	3, at North Carolina (11/15/09)	FG Made
3Pt Made	None	3Pt Made
FT Made	2, twice (M.R. 11/15/09)	FT Made

Fr. G 6-3 205 lbs. Career Highs

	8, at North Carolina (11/15/09)
3	3, at North Carolina (11/15/09)
	3, at North Carolina (11/15/09)
	3, at North Carolina (11/15/09)
	None
	2 twice (M.R. 11/15/09)

2, twice (M.R. 11/15/09)

33 CI	33 CHRIS HALVORSEN Fr. F 6-8 190 lbs.			
	Season Highs		Career Highs	
Points Rebounds Assists FG Made 3Pt Made	2, IUSB (11/19/09) None 1, IUSB (11/19/09) None	Points Rebounds Assists FG Made 3Pt Made	2, IUSB (11/19/09) None 1, IUSB (11/19/09) None	
FT Made	None	FT Made	None	

Point

Rebo

Assis

FG N

3Pt N

FT M

45 RYAN BROEKHOFF

Season Highs

	ocason mgns
Points	7, at North Carolina (11/15/09)
Rebounds	2, IUSB (11/19/09)
Assists	2, IUSB (11/19/09)
FG Made	2, at North Carolina (11/15/09)
3Pt Made	1, twice (M.R. 11/15/09)
FT Made	2. at North Carolina (11/15/09)

Career Highs

	0
ts	7, at North Carolina (11/15/09)
unds	2, IUSB (11/19/09)
ts	2, IUSB (11/19/09)
lade	2, at North Carolina (11/15/09)
lade	1, twice (M.R. 11/15/09)
lade	2, at North Carolina (11/15/09)

10 BRANDON MCPHERS Season Highs Po

Points	25, IUSB (11/19/09)	Points
Rebounds	3, at Ball St. (11/13/09)	Rebounds
Assists	6, at Ball St. (11/13/09)	Assists
FG Made	7, twice (M.R. 11/19/09)	FG Made
3Pt Made	5, IUSB (11/19/09)	3Pt Made
FT Made	6, twice (M.R. 11/19/09)	FT Made

4 HOWARD LITTLE

Season Highs

Points

Rebounds	4, tw
Assists	
FG Made	
3Pt Made	2, a
FT Made	·

11, IUSB (11/19/09) Points zice (M.R. 11/19/09) Rebounds 2. IUSB (11/19/09) Assists 5. IUSB (11/19/09) FG Made at Ball St. (11/13/09) 3Pt Made 1. IUSB (11/19/09) FT Made

20 TOMMY KURTH

Season Highs

Points	3, twice (M.R. 11/19/09)	Points
Rebounds	1, twice (M.R. 11/19/09)	Rebounds
Assists	5, at Ball St. (11/13/09)	Assists
FG Made	1, twice (M.R. 11/19/09)	FG Made
3Pt Made	1, twice (M.R. 11/19/09)	3Pt Made
FT Made	None	FT Made

32 BRANDON WOOD

eason	Highs	

Points	30, at North Carolina (11/15/09)]
Rebounds	5, at Ball St. (11/13/09)	1
Assists	2, at Ball St. (11/13/09)	1
FG Made	12, at North Carolina (11/15/09)]
3Pt Made	6, at North Carolina (11/15/09)	3
FT Made	4, twice (M.R. 11/19/09)]

42 MILOS MILOSEVIC

Season Highs

	0
Points	None
Rebounds	1, IUSB (11/19/09)
Assists	2, IUSB (11/19/09)
FG Made	None
3Pt Made	None
FT Made	None

Points (09)Rebounds $\sqrt{00}$ Assists None FG Made None 3Pt Made FT Made None

So. F 6-7 235 lbs. Career Highs None

1, IUSB (11/19/09)

2, IUSB (11/19/09)

None

None

None

	1,	twice (1	M.R. 11	/19/09) None
So.	G	6-2	190	lbs.
er H	ligł	ns (at	Valpo)

R-\$ Care 30, at North Carolina (11/15/09)

Points Rebounds 5, at Ball St. (11/13/09) Assists 2, at Ball St. (11/13/09) 12, at North Carolina (11/15/09) FG Made 6, at North Carolina (11/15/09) 3Pt Made FT Made 4, twice (M.R. 11/19/09)

2009-2010 Valparaiso Basketball Valparaiso Combined Team Statistics (as of Nov 20, 2009) All games

RECORD:	OVERALL	HOME	AWAY	NEUTRAL
ALL GAMES	1-2	1-0	0-2	0-0
CONFERENCE	0-0	0-0	0-0	0-0
NON-CONFERENCE	1-2	1-0	0-2	0-0

), Brandon	gp-gs	min							w	-	Reboui										
), Brandon	~ ~		avg	fg-fga	fg%	3fg-fga	3fg%	ft-fta	ft%	off	def	tot	avg	pf	dq	а	to	blk	stl	pts	avg
	3-3	87	29.0	25-52	.481	9-19	.474	8-11	.727	5	4	9	3.0	8	0	2	7	1	3	67	22.3
ERSON, Brando	3-3	88	29.3	16-30	.533	10-16	.625	14-17	.824	1	5	6	2.0	9	0	8	6	0	2	56	18.7
SON, Cory	3-3	98	32.7	18-34	.529	0-2	.000	8-15	.533	11	15	26	8.7	8	0	5	6	2	6	44	14.7
E, Howard	3-3	66	22.0	10-21	.476	2-7	.286	1-3	.333	3	8	11	3.7	10	1	2	2	2	5	23	7.7
EY, Matt	3-0	65	21.7	3-12	.250	0-4	.000	4-5	.800	4	3	7	2.3	6	0	6	1	0	4	10	3.3
KHOFF, Ryan	3-1	32	10.7	3-7	.429	2-5	.400	2-2	1.000	0	3	3	1.0	1	0	3	3	1	2	10	3.3
RS, Michael	3-2	52	17.3	3-11	.273	1-7	.143	3-4	.750	2	7	9	3.0	1	0	3	2	0	3	10	3.3
H, Tommy	3-0	37	12.3	2-5	.400	2-5	.400	0-2	.000	0	2	2	0.7	5	0	5	0	0	2	6	2.0
S, Erik	3-0	35	11.7	1-2	.500	0-1	.000	3-4	.750	0	2	2	0.7	7	1	4	6	0	3	5	1.7
ORSEN, Chris	2-0	3	1.5	1-1	1.000	0-0	.000	0-0	.000	0	0	0	0.0	3	0	0	0	0	0	2	1.0
SEVIC, Milos	2-0	4	2.0	0-1	.000	0-1	.000	0-0	.000	0	1	1	0.5	0	0	2	0	1	0	0	0.0
FON, Nick	1-0	1	1.0	0-0	.000	0-0	.000	0-0	.000	0	0	0	0.0	0	0	0	0	0	0	0	0.0
Cameron	3-0	32	10.7	0-5	.000	0-1	.000	0-0	.000	0	2	2	0.7	9	0	5	3	1	0	0	0.0
										5	7	12					1				
	3	600		82-181	.453	26-68	.382	43-63	.683	31	59	90	30.0	67	2	45	37	8	30	233	77.7
ents	3	600		79-158	.500	15-39	.385	59-90	.656	31	77	108	36.0	58	-	50	46	14	20	232	77.3
	EY, Matt (HOFF, Ryan RS, Michael I, Tommy S, Erik DRSEN, Chris EVIC, Milos 'ON, Nick Cameron	EY, Matt 3-0 KHOFF, Ryan 3-1 RS, Michael 3-2 I, Tommy 3-0 S, Erik 3-0 DRSEN, Chris 2-0 EVIC, Milos 2-0 ON, Nick 1-0 Cameron 3-0	EY, Matt 3-0 65 KHOFF, Ryan 3-1 32 RS, Michael 3-2 52 I, Tommy 3-0 37 S, Erik 3-0 35 ORSEN, Chris 2-0 3 EVIC, Milos 2-0 4 'ON, Nick 1-0 1 Cameron 3-0 32	EY, Matt 3-0 65 21.7 KHOFF, Ryan 3-1 32 10.7 RS, Michael 3-2 52 17.3 I, Tommy 3-0 37 12.3 S, Erik 3-0 35 11.7 ORSEN, Chris 2-0 3 1.5 EVIC, Milos 2-0 4 2.0 'ON, Nick 1-0 1 1.0 Cameron 3-0 32 10.7	EY, Matt 3-0 65 21.7 3-12 KHOFF, Ryan 3-1 32 10.7 3-7 RS, Michael 3-2 52 17.3 3-11 I, Tommy 3-0 37 12.3 2-5 S, Erik 3-0 35 11.7 1-2 ORSEN, Chris 2-0 3 1.5 1-1 EVIC, Milos 2-0 4 2.0 0-1 'ON, Nick 1-0 1 1.0 0-0 Cameron 3-0 32 10.7 0-5	EY, Matt 3-0 65 21.7 3-12 .250 KHOFF, Ryan 3-1 32 10.7 3-7 .429 RS, Michael 3-2 52 17.3 3-11 .273 I, Tommy 3-0 37 12.3 2-5 .400 S, Erik 3-0 35 11.7 1-2 .500 ORSEN, Chris 2-0 3 1.5 1-1 1.000 EVIC, Milos 2-0 4 2.0 0-1 .000 ON, Nick 1-0 1 1.0 0-0 .000 Cameron 3-0 32 10.7 0-5 .000	EY, Matt 3-0 65 21.7 3-12 .250 0-4 KHOFF, Ryan 3-1 32 10.7 3-7 .429 2-5 RS, Michael 3-2 52 17.3 3-11 .273 1-7 I, Tommy 3-0 37 12.3 2-5 .400 2-5 S, Erik 3-0 35 11.7 1-2 .500 0-1 DRSEN, Chris 2-0 3 1.5 1-1 1.000 0-0 EVIC, Milos 2-0 4 2.0 0-1 .000 0-1 ON, Nick 1-0 1 1.0 0-0 .000 0-0 Cameron 3-0 32 10.7 0-5 .000 0-1	EY, Matt 3-0 65 21.7 3-12 .250 0-4 .000 KHOFF, Ryan 3-1 32 10.7 3-7 .429 2-5 .400 RS, Michael 3-2 52 17.3 3-11 .273 1-7 .143 I, Tommy 3-0 37 12.3 2-5 .400 2-5 .400 S, Erik 3-0 35 11.7 1-2 .500 0-1 .000 ORSEN, Chris 2-0 3 1.5 1-1 1.000 0-0 .000 EVIC, Milos 2-0 4 2.0 0-1 .000 0-1 .000 Cameron 3-0 32 10.7 0-5 .000 0-1 .000 3 600 82-181 .453 26-68 .382	EY, Matt 3-0 65 21.7 3-12 .250 0-4 .000 4-5 KHOFF, Ryan 3-1 32 10.7 3-7 .429 2-5 .400 2-2 RS, Michael 3-2 52 17.3 3-11 .273 1-7 .143 3-4 I, Tommy 3-0 37 12.3 2-5 .400 2-5 .400 0-2 S, Erik 3-0 35 11.7 1-2 .500 0-1 .000 3-4 DRSEN, Chris 2-0 3 1.5 1-1 1.000 0-0 .000 0-0 EVIC, Milos 2-0 4 2.0 0-1 .000 0-1 .000 0-0 ON, Nick 1-0 1 1.0 0-0 .000 0-0 .000 0-0 Cameron 3-0 32 10.7 0-5 .000 0-1 .000 0-0 3 600 82-181 .453 26-68 .382 43-63	EY, Matt 3-0 65 21.7 3-12 .250 0-4 .000 4-5 .800 KHOFF, Ryan 3-1 32 10.7 3-7 .429 2-5 .400 2-2 1.000 RS, Michael 3-2 52 17.3 3-11 .273 1-7 .143 3-4 .750 H, Tommy 3-0 37 12.3 2-5 .400 2-2 .000 S, Erik 3-0 35 11.7 1-2 .500 0-1 .000 3-4 .750 ORSEN, Chris 2-0 3 1.5 1-1 1.000 0-0 .000 0-0 .000 EVIC, Milos 2-0 4 2.0 0-1 .000 0-1 .000 0-0 .000 Cameron 3-0 32 10.7 0-5 .000 0-1 .000 0-0 .000 Cameron 3-0 600 82-181 .453 26-68 .382 43-63 .683	EY, Matt 3-0 65 21.7 3-12 .250 0-4 .000 4-5 .800 4 KHOFF, Ryan 3-1 32 10.7 3-7 .429 2-5 .400 2-2 1.000 0 RS, Michael 3-2 52 17.3 3-11 .273 1-7 .143 3-4 .750 2 I, Tommy 3-0 37 12.3 2-5 .400 2-2 .000 0 S, Erik 3-0 35 11.7 1-2 .500 0-1 .000 3-4 .750 0 ORSEN, Chris 2-0 3 1.5 1-1 1.000 0-0 .000 0 EVIC, Milos 2-0 4 2.0 0-1 .000 0-1 .000 0-0 .000 0 Common 3-0 32 10.7 0-5 .000 0-1 .000 0-0 .000 0 ON, Nick 1-0 1 1.0 0-5 .000 0-1 .000 0 .000 0	EY, Matt 3-0 65 21.7 3-12 .250 0-4 .000 4-5 .800 4 3 KHOFF, Ryan 3-1 32 10.7 3-7 .429 2-5 .400 2-2 1.000 0 3 RS, Michael 3-2 52 17.3 3-11 .273 1-7 .143 3-4 .750 2 7 H, Tommy 3-0 37 12.3 2-5 .400 2-5 .400 0-2 .000 0 2 S, Erik 3-0 35 11.7 1-2 .500 0-1 .000 3-4 .750 0 2 S, Erik 3-0 35 11.7 1-2 .500 0-1 .000 3-4 .750 0 2 DRSEN, Chris 2-0 3 1.5 1-1 1.000 0-0 .000 0-0 .000 0 0 0 EVIC, Milos 2-0 4 2.0 0-1 .000 0-0 .000 0 0 0 0	EY, Matt 3-0 65 21.7 3-12 .250 0-4 .000 4-5 .800 4 3 7 KHOFF, Ryan 3-1 32 10.7 3-7 .429 2-5 .400 2-2 1.000 0 3 3 RS, Michael 3-2 52 17.3 3-11 .273 1-7 .143 3-4 .750 2 7 9 H, Tommy 3-0 37 12.3 2-5 .400 2-2 .000 0 2 2 S, Erik 3-0 35 11.7 1-2 .500 0-1 .000 3-4 .750 0 2 2 S, Erik 3-0 35 11.7 1-2 .500 0-1 .000 3-4 .750 0 2 2 DRSEN, Chris 2-0 3 1.5 1-1 1.000 0-0 .000 0 0 0 0 0 0 0 0 0 0 0 0 0 0 0 0 0 <td>EY, Matt 3-0 65 21.7 3-12 .250 0-4 .000 4-5 .800 4 3 7 2.3 KHOFF, Ryan 3-1 32 10.7 3-7 .429 2-5 .400 2-2 1.000 0 3 3 1.0 RS, Michael 3-2 52 17.3 3-11 .273 1-7 .143 3-4 .750 2 7 9 3.0 A, Tommy 3-0 37 12.3 2-5 .400 2-2 .000 0 2 2 0.7 S, Erik 3-0 35 11.7 1-2 .500 0-1 .000 3-4 .750 0 2 2 0.7 S, Erik 3-0 35 11.7 1-2 .500 0-1 .000 3-4 .750 0 2 2 0.7 S, Erik 3-0 3 1.5 1-1 1.000 0-0 .000 0 0 0 0 0 0 0 0 0 0 <t< td=""><td>EY, Matt 3-0 65 21.7 3-12 .250 0-4 .000 4-5 .800 4 3 7 2.3 6 KHOFF, Ryan 3-1 32 10.7 3-7 .429 2-5 .400 2-2 1.000 0 3 3 1.0 1 RS, Michael 3-2 52 17.3 3-11 .273 1-7 .143 3-4 .750 2 7 9 3.0 1 H, Tommy 3-0 37 12.3 2-5 .400 2-2 .000 0 2 2 0.7 5 S, Erik 3-0 35 11.7 1-2 .500 0-1 .000 3-4 .750 0 2 2 0.7 7 S, Erik 3-0 35 1.17 1-2 .500 0-1 .000 3-4 .750 0 2 2 0.7 7 S, Erik 3-0 3 1.5 1-1 1.000 0-0 .000 0 0 0 0 <t< td=""><td>EY, Matt 3-0 65 21.7 3-12 .250 0-4 .000 4-5 .800 4 3 7 2.3 6 0 KHOFF, Ryan 3-1 32 10.7 3-7 .429 2-5 .400 2-2 1.000 0 3 3 1.0 1 0 RS, Michael 3-2 52 17.3 3-11 .273 1-7 .143 3-4 .750 2 7 9 3.0 1 0 H, Tommy 3-0 37 12.3 2-5 .400 0-2 .000 0 2 2 0.7 5 0 S, Erik 3-0 35 11.7 1-2 .500 0-1 .000 3-4 .750 0 2 2 0.7 7 1 DRSEN, Chris 2-0 3 1.5 1-1 1.000 0-0 .000 0 0 0 0 0 0 0 0 0 0 0 0 0 0 0 0 0</td><td>EY, Matt 3-0 65 21.7 3-12 .250 0-4 .000 4-5 .800 4 3 7 2.3 6 0 6 KHOFF, Ryan 3-1 32 10.7 3-7 .429 2-5 .400 2-2 1.000 0 3 3 1.0 1 0 3 RS, Michael 3-2 52 17.3 3-11 .273 1-7 .143 3-4 .750 2 7 9 3.0 1 0 3 H, Tommy 3-0 37 12.3 2-5 .400 0-2 .000 0 2 2 0.7 5 0 5 S, Erik 3-0 35 11.7 1-2 .500 0-1 .000 3-4 .750 0 2 2 0.7 7 1 4 DRSEN, Chris 2-0 3 1.5 1-1 1.000 0-0 .000 0 0 0 0 0 0 0 2 0.7 7 1 4<td>EY, Matt 3-0 65 21.7 3-12 .250 0-4 .000 4-5 .800 4 3 7 2.3 6 0 6 1 KHOFF, Ryan 3-1 32 10.7 3-7 .429 2-5 .400 2-2 1.000 0 3 3 1.0 1 0 3 3 RS, Michael 3-2 52 17.3 3-11 .273 1-7 .143 3-4 .750 2 7 9 3.0 1 0 3 2 H, Tommy 3-0 37 12.3 2-5 .400 0-2 .000 0 2 2 0.7 5 0 5 0 S, Erik 3-0 35 11.7 1-2 .500 0-1 .000 3-4 .750 0 2 2 0.7 7 1 4 6 DRSEN, Chris 2-0 3 1.5 1-1 1.000 0-0 .000 0 0 0 0 0 0 0</td><td>EY, Matt 3-0 65 21.7 3-12 .250 0-4 .000 4-5 .800 4 3 7 2.3 6 0 6 1 0 KHOFF, Ryan 3-1 32 10.7 3-7 .429 2-5 .400 2-2 1.000 0 3 3 1.0 1 0 3 3 1 RS, Michael 3-2 52 17.3 3-11 .273 1-7 .143 3-4 .750 2 7 9 3.0 1 0 3 2 0 H, Tommy 3-0 37 12.3 2-5 .400 0-2 .000 0 2 2 0.7 5 0 5 0 0 0 3 3 1 0 3 2 0 0 3 3 1 0 3 2 0 0 0 0 0 0 0 0 0 0 0 0 0 0 0 0 0 0 0 <t< td=""><td>EY, Matt 3-0 65 21.7 3-12 .250 0-4 .000 4-5 .800 4 3 7 2.3 6 0 6 1 0 4 KHOFF, Ryan 3-1 32 10.7 3-7 .429 2-5 .400 2-2 1.000 0 3 3 1.0 1 0 3 3 1 2 RS, Michael 3-2 52 17.3 3-11 .273 1-7 .143 3-4 .750 2 7 9 3.0 1 0 3 2 0 3 4, Tommy 3-0 37 12.3 2-5 .400 0-2 .000 0 2 2 0.7 5 0 5 0 0 2 2 0.7 7 1 4 6 0 3 3 0 0 0 2 2 0.7 7 1 4 6 0 3 0 0 0 0 0 0 0 0 0</td><td>EY, Matt 3-0 65 21.7 3-12 .250 0-4 .000 4-5 .800 4 3 7 2.3 6 0 6 1 0 4 10 KHOFF, Ryan 3-1 32 10.7 3-7 .429 2-5 .400 2-2 1.000 0 3 3 1.0 1 0 3 3 1 2 10 RS, Michael 3-2 52 17.3 3-11 .273 1-7 .143 3-4 .750 2 7 9 3.0 1 0 3 2 0 3 10 4, Tommy 3-0 37 12.3 2-5 .400 0-2 .000 0 2 2 0.7 5 0 5 0 0 2 6 S 5 0 0 2 0.7 5 0 5 0 0 2 6 0 3 5 0 0 2 0 0 0 0 0 0 0</td></t<></td></td></t<></td></t<></td>	EY, Matt 3-0 65 21.7 3-12 .250 0-4 .000 4-5 .800 4 3 7 2.3 KHOFF, Ryan 3-1 32 10.7 3-7 .429 2-5 .400 2-2 1.000 0 3 3 1.0 RS, Michael 3-2 52 17.3 3-11 .273 1-7 .143 3-4 .750 2 7 9 3.0 A, Tommy 3-0 37 12.3 2-5 .400 2-2 .000 0 2 2 0.7 S, Erik 3-0 35 11.7 1-2 .500 0-1 .000 3-4 .750 0 2 2 0.7 S, Erik 3-0 35 11.7 1-2 .500 0-1 .000 3-4 .750 0 2 2 0.7 S, Erik 3-0 3 1.5 1-1 1.000 0-0 .000 0 0 0 0 0 0 0 0 0 0 <t< td=""><td>EY, Matt 3-0 65 21.7 3-12 .250 0-4 .000 4-5 .800 4 3 7 2.3 6 KHOFF, Ryan 3-1 32 10.7 3-7 .429 2-5 .400 2-2 1.000 0 3 3 1.0 1 RS, Michael 3-2 52 17.3 3-11 .273 1-7 .143 3-4 .750 2 7 9 3.0 1 H, Tommy 3-0 37 12.3 2-5 .400 2-2 .000 0 2 2 0.7 5 S, Erik 3-0 35 11.7 1-2 .500 0-1 .000 3-4 .750 0 2 2 0.7 7 S, Erik 3-0 35 1.17 1-2 .500 0-1 .000 3-4 .750 0 2 2 0.7 7 S, Erik 3-0 3 1.5 1-1 1.000 0-0 .000 0 0 0 0 <t< td=""><td>EY, Matt 3-0 65 21.7 3-12 .250 0-4 .000 4-5 .800 4 3 7 2.3 6 0 KHOFF, Ryan 3-1 32 10.7 3-7 .429 2-5 .400 2-2 1.000 0 3 3 1.0 1 0 RS, Michael 3-2 52 17.3 3-11 .273 1-7 .143 3-4 .750 2 7 9 3.0 1 0 H, Tommy 3-0 37 12.3 2-5 .400 0-2 .000 0 2 2 0.7 5 0 S, Erik 3-0 35 11.7 1-2 .500 0-1 .000 3-4 .750 0 2 2 0.7 7 1 DRSEN, Chris 2-0 3 1.5 1-1 1.000 0-0 .000 0 0 0 0 0 0 0 0 0 0 0 0 0 0 0 0 0</td><td>EY, Matt 3-0 65 21.7 3-12 .250 0-4 .000 4-5 .800 4 3 7 2.3 6 0 6 KHOFF, Ryan 3-1 32 10.7 3-7 .429 2-5 .400 2-2 1.000 0 3 3 1.0 1 0 3 RS, Michael 3-2 52 17.3 3-11 .273 1-7 .143 3-4 .750 2 7 9 3.0 1 0 3 H, Tommy 3-0 37 12.3 2-5 .400 0-2 .000 0 2 2 0.7 5 0 5 S, Erik 3-0 35 11.7 1-2 .500 0-1 .000 3-4 .750 0 2 2 0.7 7 1 4 DRSEN, Chris 2-0 3 1.5 1-1 1.000 0-0 .000 0 0 0 0 0 0 0 2 0.7 7 1 4<td>EY, Matt 3-0 65 21.7 3-12 .250 0-4 .000 4-5 .800 4 3 7 2.3 6 0 6 1 KHOFF, Ryan 3-1 32 10.7 3-7 .429 2-5 .400 2-2 1.000 0 3 3 1.0 1 0 3 3 RS, Michael 3-2 52 17.3 3-11 .273 1-7 .143 3-4 .750 2 7 9 3.0 1 0 3 2 H, Tommy 3-0 37 12.3 2-5 .400 0-2 .000 0 2 2 0.7 5 0 5 0 S, Erik 3-0 35 11.7 1-2 .500 0-1 .000 3-4 .750 0 2 2 0.7 7 1 4 6 DRSEN, Chris 2-0 3 1.5 1-1 1.000 0-0 .000 0 0 0 0 0 0 0</td><td>EY, Matt 3-0 65 21.7 3-12 .250 0-4 .000 4-5 .800 4 3 7 2.3 6 0 6 1 0 KHOFF, Ryan 3-1 32 10.7 3-7 .429 2-5 .400 2-2 1.000 0 3 3 1.0 1 0 3 3 1 RS, Michael 3-2 52 17.3 3-11 .273 1-7 .143 3-4 .750 2 7 9 3.0 1 0 3 2 0 H, Tommy 3-0 37 12.3 2-5 .400 0-2 .000 0 2 2 0.7 5 0 5 0 0 0 3 3 1 0 3 2 0 0 3 3 1 0 3 2 0 0 0 0 0 0 0 0 0 0 0 0 0 0 0 0 0 0 0 <t< td=""><td>EY, Matt 3-0 65 21.7 3-12 .250 0-4 .000 4-5 .800 4 3 7 2.3 6 0 6 1 0 4 KHOFF, Ryan 3-1 32 10.7 3-7 .429 2-5 .400 2-2 1.000 0 3 3 1.0 1 0 3 3 1 2 RS, Michael 3-2 52 17.3 3-11 .273 1-7 .143 3-4 .750 2 7 9 3.0 1 0 3 2 0 3 4, Tommy 3-0 37 12.3 2-5 .400 0-2 .000 0 2 2 0.7 5 0 5 0 0 2 2 0.7 7 1 4 6 0 3 3 0 0 0 2 2 0.7 7 1 4 6 0 3 0 0 0 0 0 0 0 0 0</td><td>EY, Matt 3-0 65 21.7 3-12 .250 0-4 .000 4-5 .800 4 3 7 2.3 6 0 6 1 0 4 10 KHOFF, Ryan 3-1 32 10.7 3-7 .429 2-5 .400 2-2 1.000 0 3 3 1.0 1 0 3 3 1 2 10 RS, Michael 3-2 52 17.3 3-11 .273 1-7 .143 3-4 .750 2 7 9 3.0 1 0 3 2 0 3 10 4, Tommy 3-0 37 12.3 2-5 .400 0-2 .000 0 2 2 0.7 5 0 5 0 0 2 6 S 5 0 0 2 0.7 5 0 5 0 0 2 6 0 3 5 0 0 2 0 0 0 0 0 0 0</td></t<></td></td></t<></td></t<>	EY, Matt 3-0 65 21.7 3-12 .250 0-4 .000 4-5 .800 4 3 7 2.3 6 KHOFF, Ryan 3-1 32 10.7 3-7 .429 2-5 .400 2-2 1.000 0 3 3 1.0 1 RS, Michael 3-2 52 17.3 3-11 .273 1-7 .143 3-4 .750 2 7 9 3.0 1 H, Tommy 3-0 37 12.3 2-5 .400 2-2 .000 0 2 2 0.7 5 S, Erik 3-0 35 11.7 1-2 .500 0-1 .000 3-4 .750 0 2 2 0.7 7 S, Erik 3-0 35 1.17 1-2 .500 0-1 .000 3-4 .750 0 2 2 0.7 7 S, Erik 3-0 3 1.5 1-1 1.000 0-0 .000 0 0 0 0 <t< td=""><td>EY, Matt 3-0 65 21.7 3-12 .250 0-4 .000 4-5 .800 4 3 7 2.3 6 0 KHOFF, Ryan 3-1 32 10.7 3-7 .429 2-5 .400 2-2 1.000 0 3 3 1.0 1 0 RS, Michael 3-2 52 17.3 3-11 .273 1-7 .143 3-4 .750 2 7 9 3.0 1 0 H, Tommy 3-0 37 12.3 2-5 .400 0-2 .000 0 2 2 0.7 5 0 S, Erik 3-0 35 11.7 1-2 .500 0-1 .000 3-4 .750 0 2 2 0.7 7 1 DRSEN, Chris 2-0 3 1.5 1-1 1.000 0-0 .000 0 0 0 0 0 0 0 0 0 0 0 0 0 0 0 0 0</td><td>EY, Matt 3-0 65 21.7 3-12 .250 0-4 .000 4-5 .800 4 3 7 2.3 6 0 6 KHOFF, Ryan 3-1 32 10.7 3-7 .429 2-5 .400 2-2 1.000 0 3 3 1.0 1 0 3 RS, Michael 3-2 52 17.3 3-11 .273 1-7 .143 3-4 .750 2 7 9 3.0 1 0 3 H, Tommy 3-0 37 12.3 2-5 .400 0-2 .000 0 2 2 0.7 5 0 5 S, Erik 3-0 35 11.7 1-2 .500 0-1 .000 3-4 .750 0 2 2 0.7 7 1 4 DRSEN, Chris 2-0 3 1.5 1-1 1.000 0-0 .000 0 0 0 0 0 0 0 2 0.7 7 1 4<td>EY, Matt 3-0 65 21.7 3-12 .250 0-4 .000 4-5 .800 4 3 7 2.3 6 0 6 1 KHOFF, Ryan 3-1 32 10.7 3-7 .429 2-5 .400 2-2 1.000 0 3 3 1.0 1 0 3 3 RS, Michael 3-2 52 17.3 3-11 .273 1-7 .143 3-4 .750 2 7 9 3.0 1 0 3 2 H, Tommy 3-0 37 12.3 2-5 .400 0-2 .000 0 2 2 0.7 5 0 5 0 S, Erik 3-0 35 11.7 1-2 .500 0-1 .000 3-4 .750 0 2 2 0.7 7 1 4 6 DRSEN, Chris 2-0 3 1.5 1-1 1.000 0-0 .000 0 0 0 0 0 0 0</td><td>EY, Matt 3-0 65 21.7 3-12 .250 0-4 .000 4-5 .800 4 3 7 2.3 6 0 6 1 0 KHOFF, Ryan 3-1 32 10.7 3-7 .429 2-5 .400 2-2 1.000 0 3 3 1.0 1 0 3 3 1 RS, Michael 3-2 52 17.3 3-11 .273 1-7 .143 3-4 .750 2 7 9 3.0 1 0 3 2 0 H, Tommy 3-0 37 12.3 2-5 .400 0-2 .000 0 2 2 0.7 5 0 5 0 0 0 3 3 1 0 3 2 0 0 3 3 1 0 3 2 0 0 0 0 0 0 0 0 0 0 0 0 0 0 0 0 0 0 0 <t< td=""><td>EY, Matt 3-0 65 21.7 3-12 .250 0-4 .000 4-5 .800 4 3 7 2.3 6 0 6 1 0 4 KHOFF, Ryan 3-1 32 10.7 3-7 .429 2-5 .400 2-2 1.000 0 3 3 1.0 1 0 3 3 1 2 RS, Michael 3-2 52 17.3 3-11 .273 1-7 .143 3-4 .750 2 7 9 3.0 1 0 3 2 0 3 4, Tommy 3-0 37 12.3 2-5 .400 0-2 .000 0 2 2 0.7 5 0 5 0 0 2 2 0.7 7 1 4 6 0 3 3 0 0 0 2 2 0.7 7 1 4 6 0 3 0 0 0 0 0 0 0 0 0</td><td>EY, Matt 3-0 65 21.7 3-12 .250 0-4 .000 4-5 .800 4 3 7 2.3 6 0 6 1 0 4 10 KHOFF, Ryan 3-1 32 10.7 3-7 .429 2-5 .400 2-2 1.000 0 3 3 1.0 1 0 3 3 1 2 10 RS, Michael 3-2 52 17.3 3-11 .273 1-7 .143 3-4 .750 2 7 9 3.0 1 0 3 2 0 3 10 4, Tommy 3-0 37 12.3 2-5 .400 0-2 .000 0 2 2 0.7 5 0 5 0 0 2 6 S 5 0 0 2 0.7 5 0 5 0 0 2 6 0 3 5 0 0 2 0 0 0 0 0 0 0</td></t<></td></td></t<>	EY, Matt 3-0 65 21.7 3-12 .250 0-4 .000 4-5 .800 4 3 7 2.3 6 0 KHOFF, Ryan 3-1 32 10.7 3-7 .429 2-5 .400 2-2 1.000 0 3 3 1.0 1 0 RS, Michael 3-2 52 17.3 3-11 .273 1-7 .143 3-4 .750 2 7 9 3.0 1 0 H, Tommy 3-0 37 12.3 2-5 .400 0-2 .000 0 2 2 0.7 5 0 S, Erik 3-0 35 11.7 1-2 .500 0-1 .000 3-4 .750 0 2 2 0.7 7 1 DRSEN, Chris 2-0 3 1.5 1-1 1.000 0-0 .000 0 0 0 0 0 0 0 0 0 0 0 0 0 0 0 0 0	EY, Matt 3-0 65 21.7 3-12 .250 0-4 .000 4-5 .800 4 3 7 2.3 6 0 6 KHOFF, Ryan 3-1 32 10.7 3-7 .429 2-5 .400 2-2 1.000 0 3 3 1.0 1 0 3 RS, Michael 3-2 52 17.3 3-11 .273 1-7 .143 3-4 .750 2 7 9 3.0 1 0 3 H, Tommy 3-0 37 12.3 2-5 .400 0-2 .000 0 2 2 0.7 5 0 5 S, Erik 3-0 35 11.7 1-2 .500 0-1 .000 3-4 .750 0 2 2 0.7 7 1 4 DRSEN, Chris 2-0 3 1.5 1-1 1.000 0-0 .000 0 0 0 0 0 0 0 2 0.7 7 1 4 <td>EY, Matt 3-0 65 21.7 3-12 .250 0-4 .000 4-5 .800 4 3 7 2.3 6 0 6 1 KHOFF, Ryan 3-1 32 10.7 3-7 .429 2-5 .400 2-2 1.000 0 3 3 1.0 1 0 3 3 RS, Michael 3-2 52 17.3 3-11 .273 1-7 .143 3-4 .750 2 7 9 3.0 1 0 3 2 H, Tommy 3-0 37 12.3 2-5 .400 0-2 .000 0 2 2 0.7 5 0 5 0 S, Erik 3-0 35 11.7 1-2 .500 0-1 .000 3-4 .750 0 2 2 0.7 7 1 4 6 DRSEN, Chris 2-0 3 1.5 1-1 1.000 0-0 .000 0 0 0 0 0 0 0</td> <td>EY, Matt 3-0 65 21.7 3-12 .250 0-4 .000 4-5 .800 4 3 7 2.3 6 0 6 1 0 KHOFF, Ryan 3-1 32 10.7 3-7 .429 2-5 .400 2-2 1.000 0 3 3 1.0 1 0 3 3 1 RS, Michael 3-2 52 17.3 3-11 .273 1-7 .143 3-4 .750 2 7 9 3.0 1 0 3 2 0 H, Tommy 3-0 37 12.3 2-5 .400 0-2 .000 0 2 2 0.7 5 0 5 0 0 0 3 3 1 0 3 2 0 0 3 3 1 0 3 2 0 0 0 0 0 0 0 0 0 0 0 0 0 0 0 0 0 0 0 <t< td=""><td>EY, Matt 3-0 65 21.7 3-12 .250 0-4 .000 4-5 .800 4 3 7 2.3 6 0 6 1 0 4 KHOFF, Ryan 3-1 32 10.7 3-7 .429 2-5 .400 2-2 1.000 0 3 3 1.0 1 0 3 3 1 2 RS, Michael 3-2 52 17.3 3-11 .273 1-7 .143 3-4 .750 2 7 9 3.0 1 0 3 2 0 3 4, Tommy 3-0 37 12.3 2-5 .400 0-2 .000 0 2 2 0.7 5 0 5 0 0 2 2 0.7 7 1 4 6 0 3 3 0 0 0 2 2 0.7 7 1 4 6 0 3 0 0 0 0 0 0 0 0 0</td><td>EY, Matt 3-0 65 21.7 3-12 .250 0-4 .000 4-5 .800 4 3 7 2.3 6 0 6 1 0 4 10 KHOFF, Ryan 3-1 32 10.7 3-7 .429 2-5 .400 2-2 1.000 0 3 3 1.0 1 0 3 3 1 2 10 RS, Michael 3-2 52 17.3 3-11 .273 1-7 .143 3-4 .750 2 7 9 3.0 1 0 3 2 0 3 10 4, Tommy 3-0 37 12.3 2-5 .400 0-2 .000 0 2 2 0.7 5 0 5 0 0 2 6 S 5 0 0 2 0.7 5 0 5 0 0 2 6 0 3 5 0 0 2 0 0 0 0 0 0 0</td></t<></td>	EY, Matt 3-0 65 21.7 3-12 .250 0-4 .000 4-5 .800 4 3 7 2.3 6 0 6 1 KHOFF, Ryan 3-1 32 10.7 3-7 .429 2-5 .400 2-2 1.000 0 3 3 1.0 1 0 3 3 RS, Michael 3-2 52 17.3 3-11 .273 1-7 .143 3-4 .750 2 7 9 3.0 1 0 3 2 H, Tommy 3-0 37 12.3 2-5 .400 0-2 .000 0 2 2 0.7 5 0 5 0 S, Erik 3-0 35 11.7 1-2 .500 0-1 .000 3-4 .750 0 2 2 0.7 7 1 4 6 DRSEN, Chris 2-0 3 1.5 1-1 1.000 0-0 .000 0 0 0 0 0 0 0	EY, Matt 3-0 65 21.7 3-12 .250 0-4 .000 4-5 .800 4 3 7 2.3 6 0 6 1 0 KHOFF, Ryan 3-1 32 10.7 3-7 .429 2-5 .400 2-2 1.000 0 3 3 1.0 1 0 3 3 1 RS, Michael 3-2 52 17.3 3-11 .273 1-7 .143 3-4 .750 2 7 9 3.0 1 0 3 2 0 H, Tommy 3-0 37 12.3 2-5 .400 0-2 .000 0 2 2 0.7 5 0 5 0 0 0 3 3 1 0 3 2 0 0 3 3 1 0 3 2 0 0 0 0 0 0 0 0 0 0 0 0 0 0 0 0 0 0 0 <t< td=""><td>EY, Matt 3-0 65 21.7 3-12 .250 0-4 .000 4-5 .800 4 3 7 2.3 6 0 6 1 0 4 KHOFF, Ryan 3-1 32 10.7 3-7 .429 2-5 .400 2-2 1.000 0 3 3 1.0 1 0 3 3 1 2 RS, Michael 3-2 52 17.3 3-11 .273 1-7 .143 3-4 .750 2 7 9 3.0 1 0 3 2 0 3 4, Tommy 3-0 37 12.3 2-5 .400 0-2 .000 0 2 2 0.7 5 0 5 0 0 2 2 0.7 7 1 4 6 0 3 3 0 0 0 2 2 0.7 7 1 4 6 0 3 0 0 0 0 0 0 0 0 0</td><td>EY, Matt 3-0 65 21.7 3-12 .250 0-4 .000 4-5 .800 4 3 7 2.3 6 0 6 1 0 4 10 KHOFF, Ryan 3-1 32 10.7 3-7 .429 2-5 .400 2-2 1.000 0 3 3 1.0 1 0 3 3 1 2 10 RS, Michael 3-2 52 17.3 3-11 .273 1-7 .143 3-4 .750 2 7 9 3.0 1 0 3 2 0 3 10 4, Tommy 3-0 37 12.3 2-5 .400 0-2 .000 0 2 2 0.7 5 0 5 0 0 2 6 S 5 0 0 2 0.7 5 0 5 0 0 2 6 0 3 5 0 0 2 0 0 0 0 0 0 0</td></t<>	EY, Matt 3-0 65 21.7 3-12 .250 0-4 .000 4-5 .800 4 3 7 2.3 6 0 6 1 0 4 KHOFF, Ryan 3-1 32 10.7 3-7 .429 2-5 .400 2-2 1.000 0 3 3 1.0 1 0 3 3 1 2 RS, Michael 3-2 52 17.3 3-11 .273 1-7 .143 3-4 .750 2 7 9 3.0 1 0 3 2 0 3 4, Tommy 3-0 37 12.3 2-5 .400 0-2 .000 0 2 2 0.7 5 0 5 0 0 2 2 0.7 7 1 4 6 0 3 3 0 0 0 2 2 0.7 7 1 4 6 0 3 0 0 0 0 0 0 0 0 0	EY, Matt 3-0 65 21.7 3-12 .250 0-4 .000 4-5 .800 4 3 7 2.3 6 0 6 1 0 4 10 KHOFF, Ryan 3-1 32 10.7 3-7 .429 2-5 .400 2-2 1.000 0 3 3 1.0 1 0 3 3 1 2 10 RS, Michael 3-2 52 17.3 3-11 .273 1-7 .143 3-4 .750 2 7 9 3.0 1 0 3 2 0 3 10 4, Tommy 3-0 37 12.3 2-5 .400 0-2 .000 0 2 2 0.7 5 0 5 0 0 2 6 S 5 0 0 2 0.7 5 0 5 0 0 2 6 0 3 5 0 0 2 0 0 0 0 0 0 0

TEAM STATISTICS			VALPO	OPP				
SCORING			233	232				
Points per game			77.7	77.3				
Scoring margin			+0.3	-				
FIELD GOALS-ATT			82-181	79-158				
Field goal pct			.453	.500				
3 POINT FG-ATT			26-68	15-39				
3-point FG pct			.382	.385				
3-pt FG made per gam	е		8.7	5.0				
FREE THROWS-ATT			43-63	59-90				
Free throw pct			.683	.656				
F-Throws made per ga	me		14.3	19.7				
REBOUNDS			90	108				
Rebounds per game			30.0	36.0				
Rebounding margin			-6.0	-				
ASSISTS			45	50				
Assists per game			15.0 16.					
TURNOVERS			37	46				
Turnovers per game			12.3	15.3				
Turnover margin			+3.0	-				
Assist/turnover ratio			1.2	1.1				
STEALS			30	20				
Steals per game			10.0	6.7				
BLOCKS			8	14				
Blocks per game			2.7	4.7				
ATTENDANCE			2468	21195				
Home games-Avg/Gan	ne		1-2468	2-10598				
Neutral site-Avg/Game			-	0-0				
Score by Periods	1st	2nd	Totals					
Valparaiso	99	134	233					
Opponents	113	119	232					

Date	Opponent		Score	Att.
11/13/09	at Ball State	L	78-88	4175
11/15/09	at #6/4 North Carolina	L	77-88	17020
11/19/09	IU-SOUTH BEND	W	78-56	2468

* - Conference game

Official Basketball Box Score -- Game Totals -- Final Statistics IU-South Bend vs Valparaiso 11/19/09 7:05 p.m. at Valparaiso, Ind. (ARC)

IU-South Bend 56

	Total 3-Ptr Rebounds														
##	Player		FG-FGA	FG-FGA	FT-FTA	Off	Def	Tot	PF	TP	Α	то	Blk	Stl	Min
02	WERNER, Ben	f	4-9	0-0	0-0	0	1	1	4	8	1	3	1	0	22
40	HILL, Terry	f	4-10	0-2	0-0	1	2	3	3	8	4	3	2	1	27
42	STOOPS, Josh	С	2-6	0-1	0-0	2	3	5	3	4	1	0	0	0	19
04	COMPARATO, Mark	g	1-4	1-3	0-0	0	1	1	2	3	2	3	0	1	22
50	BROOKS, Quinn	g	3-8	0-1	0-2	1	1	2	3	6	3	2	0	3	25
12	DAVIS, Tim		0-1	0-0	0-0	0	0	0	1	0	0	0	0	0	5
14	EUBANK, Demon		3-6	3-3	5-6	1	3	4	4	14	0	1	0	1	18
20	KUNDE, Dan		3-6	1-3	2-2	1	2	3	1	9	0	2	0	1	18
22	EUBANK, Ramone		0-0	0-0	0-0	0	1	1	1	0	0	1	0	0	9
30	MORRIS, Dylan		1-4	0-1	1-1	0	0	0	1	3	0	2	0	1	17
34	CLORE, Dave		0-2	0-1	1-2	1	2	3	2	1	1	0	0	3	18
	Team					1	3	4							
	Totals		21-56	5-15	9-13	8	19	27	25	56	12	17	3	11	200
	FG % 1st Half: 11-28 39.3% 2nd half: 10-28 35.7% Game: 21-56 37.5% Deadball 3FG % 1st Half: 4-10 40.0% 2nd half: 1-5 20.0% Game: 5-15 33.3% Rebounds FT % 1st Half: 7-10 70.0% 2nd half: 2-3 66.7% Game: 9-13 69.2% 3														

Valparaiso 78 • 1-2

			Total	3-Ptr		Re	boun	ds							
##	Player		FG-FGA	FG-FGA	FT-FTA	Off	Def	Tot	PF	TP	Α	то	Blk	Stl	Min
04	JOHNSON, Cory	f	6-9	0-0	4-6	4	8	12	2	16	1	1	2	2	34
10	McPHERSON, Brandon	g	7-9	5-6	6-8	0	1	1	3	25	2	4	0	1	28
14	LITTLE, Howard	g	5-9	0-2	1-3	1	3	4	2	11	2	0	1	2	31
32	WOOD, Brandon	g	4-10	0-3	4-6	1	2	3	1	12	0	2	0	0	23
45	BROEKHOFF, Ryan	g	0-1	0-1	0-0	0	2	2	0	0	2	2	0	0	12
01	ROGERS, Michael		1-5	1-4	1-2	2	4	6	0	4	0	2	0	0	20
05	WITT, Cameron		0-0	0-0	0-0	0	0	0	2	0	0	2	0	0	2
11	SHELTON, Nick		0-0	0-0	0-0	0	0	0	0	0	0	0	0	0	1
15	BUGGS, Erik		1-1	0-0	3-4	0	2	2	0	5	3	5	0	2	15
20	KURTH, Tommy		1-1	1-1	0-0	0	1	1	1	3	0	0	0	0	8
23	KENNEY, Matt		0-5	0-2	0-0	0	2	2	2	0	1	0	0	1	21
33	HALVORSEN, Chris		1-1	0-0	0-0	0	0	0	1	2	0	0	0	0	2
42	MILOSEVIC, Milos		0-0	0-0	0-0	0	1	1	0	0	2	0	1	0	3
	Team					2	2	4				1			
	Totals		26-51	7-19	19-29	10	28	38	14	78	13	19	4	8	200
3	FG % 1st Half:11-2544.0%FG % 1st Half:1-714.3%FT % 1st Half:7-1258.3%	2r	nd half: 6-	-26 57.7 -12 50.0 -17 70.0	0% Gar	ne:	26-51 7-19 19-29	30	1.0% 6.8% 5.5%						Deadball Rebounds 6

Officials: Dan Chrisman, Glenn Tuitt, Jeff Spedoske Technical fouls: IU-South Bend-None. Valparaiso-None. Attendance: 2468

Score by periods	1st	2nd	Total		In	Off	2nd	Fast	
IU-South Bend	33	23	56	Points	Paint	T/O	Chance	Break	Ben
Valparaiso	30	48	78	IUSB VALPO	20 34	25 20	8 12	2 12	2 1

Last FG - IUSB 2nd-02:20, VALPO 2nd-00:11. Largest lead - IUSB by 10 2nd-15:56, VALPO by 23 2nd-00:11. Score tied - 4 times. Lead changed - 2 times.

Official Basketball Box Score -- Game Totals -- Final Statistics Valparaiso vs #6/4 North Carolina 11/15/09 4:00 PM at Smith Center, Chapel Hill

Valparaiso 77 • 0-2

			Total	3-Ptr		Re	boun	ds							
##	Player		FG-FGA	FG-FGA	FT-FTA	Off	Def	Tot	PF	TP	Α	ТО	Blk	Stl	Min
04	JOHNSON, Cory	f	3-11	0-1	1-1	3	2	5	4	7	4	3	0	1	29
01	ROGERS, Michael	g	0-3	0-3	0-0	0	1	1	1	0	2	0	0	2	20
10	McPHERSON, Brandon	g	7-14	4-6	2-2	0	2	2	4	20	0	1	0	1	31
14	LITTLE, Howard	g	1-6	0-2	0-0	1	3	4	3	2	0	1	0	1	15
32	WOOD, Brandon	g	12-19	6-10	0-1	0	1	1	4	30	0	2	1	2	34
05	WITT, Cameron		0-3	0-0	0-0	0	1	1	3	0	4	1	1	0	19
15	BUGGS, Erik		0-1	0-1	0-0	0	0	0	2	0	0	0	0	0	8
20	KURTH, Tommy		1-1	1-1	0-2	0	0	0	2	3	0	0	0	0	8
23	KENNEY, Matt		3-6	0-1	2-2	2	1	3	0	8	3	0	0	2	24
42	MILOSEVIC, Milos		0-1	0-1	0-0	0	0	0	0	0	0	0	0	0	1
45	BROEKHOFF, Ryan		2-2	1-1	2-2	0	1	1	0	7	1	1	0	1	11
	Team					2	3	5							
	Totals		29-67	12-27	7-10	8	15	23	23	77	14	9	2	10	200
	FG % 1st Half: 12-35 34.3% 2nd half: 17-32 53.1% Game: 29-67 43.3% Deadball 3FG % 1st Half: 5-17 29.4% 2nd half: 7-10 70.0% Game: 12-27 44.4% Rebounds FT % 1st Half: 2-2 100.0% 2nd half: 5-8 62.5% Game: 7-10 70.0% 1,3														

#6/4 North Carolina 88 • 3-0

			Total	3-Ptr		Re	boun	ds							
##	Player		FG-FGA	FG-FGA	FT-FTA	Off	Def	Tot	PF	TP	Α	ТΟ	Blk	Stl	Min
13	GRAVES, Will	f	3-7	2-6	0-0	0	3	3	1	8	2	0	0	1	19
21	THOMPSON, Deon	f	8-14	0-0	4-4	5	3	8	2	20	3	1	0	0	30
32	DAVIS, Ed	f	6-6	0-0	4-5	1	5	6	2	16	0	0	2	0	24
01	GINYARD, Marcus	g	2-3	1-2	0-1	0	0	0	2	5	6	5	0	2	27
11	DREW II, Larry	g	4-9	3-5	2-2	0	3	3	1	13	6	4	0	1	28
05	STRICKLAND, Dexter		1-3	0-1	0-0	0	1	1	3	2	2	1	0	0	13
15	McDONALD, Leslie		0-1	0-0	0-4	0	0	0	0	0	1	2	0	0	8
24	WATTS, Justin		0-1	0-0	2-4	0	2	2	0	2	4	0	0	0	10
31	HENSON, John		2-4	0-1	0-2	3	3	6	0	4	0	0	0	1	9
34	WEAR, David		1-1	0-0	0-0	0	0	0	0	2	0	0	0	0	6
43	WEAR, Travis		2-4	0-0	0-0	2	1	3	0	4	0	1	0	0	11
44	ZELLER, Tyler		3-4	0-0	6-7	0	5	5	4	12	0	0	2	0	15
	Team					1	4	5							
	Totals		32-57	6-15	18-29	12	30	42	15	88	24	14	4	5	200
3	FG % 1st Half: 15-28 53.6% FG % 1st Half: 3-7 42.9% FT % 1st Half: 5-11 45.5%	2r	nd half: 3	2-29 58.6 3-8 37.5 3-18 72.2	5% Gar	ne:	32-57 6-15 18-29	4	6.1% 0.0% 2.1%						Deadball Rebounds 6,2

Officials: Karl Hess, Brent Hampton, Patrick Adams

Technical fouls: Valparaiso-None. #6/4 North Carolina-THOMPSON, Deon. Attendance: 17020

Score by periods	1st	2nd	Total
Valparaiso	31	46	77
#6/4 North Carolina	38	50	88